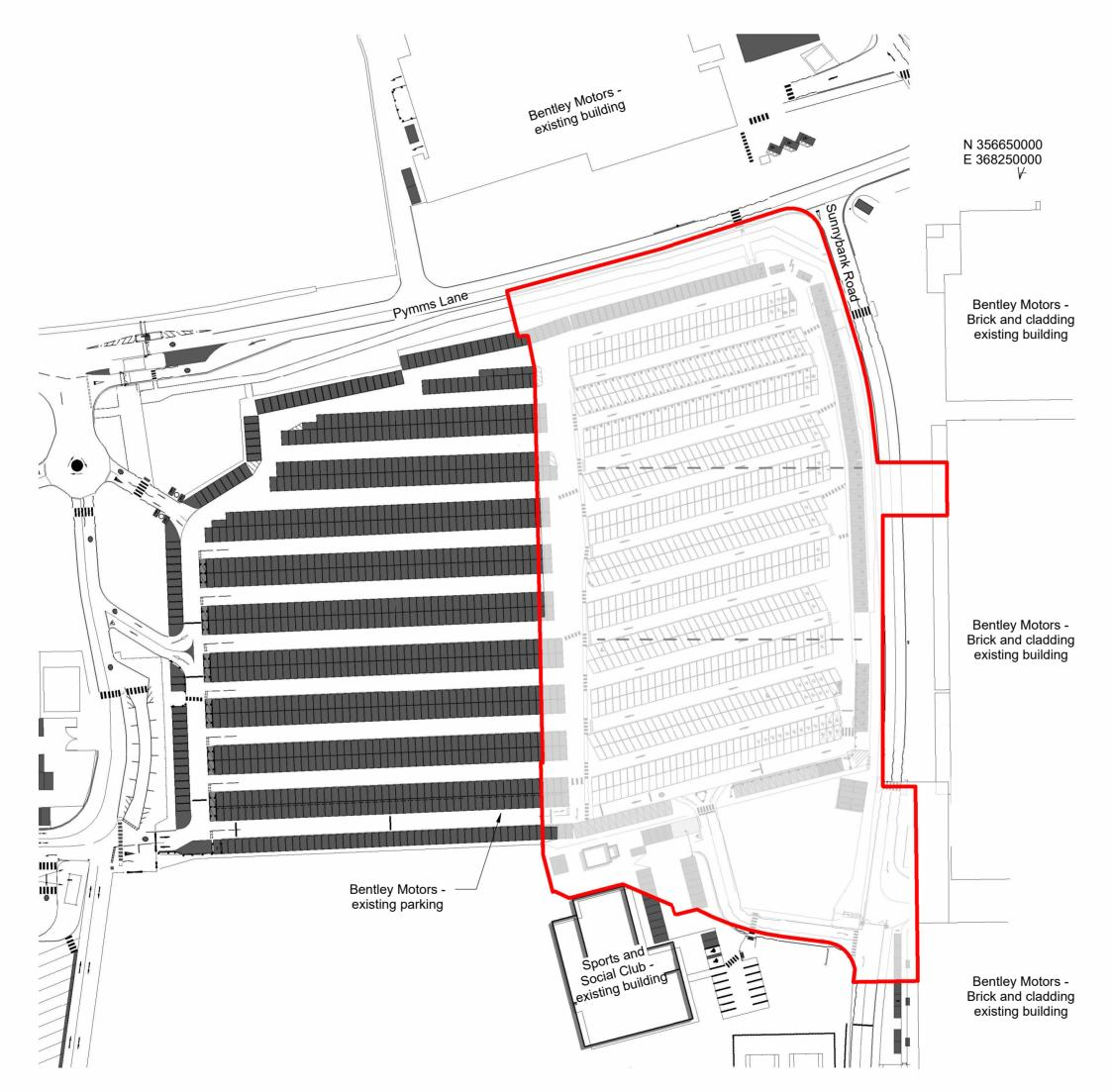
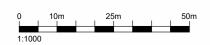
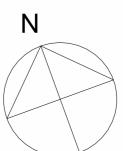
23/2225N BENTLEY MOTORS LIMITED PYMS LANE CREWE CW1 3PL



01-XX_Location Plan 1:1250





General Notes

Do not scale from this drawing. Only work to written dimensions.

All site dimensions shall be verified by the Contractor on site prior to commencing any works.

This drawing is the property of Fletcher-Rae (UK) Limited (t/a Fletcher-Rae) and copyright is reserved by them. The drawing is not to be copied or disclosed by or to any unauthorised persons without the prior written consent of Fletcher-Rae (UK) Limited.

KEY:

PROPOSED NEW BUILT BOUNDARY

Issued for Planning

As indicated @ A2 **S2 Information**

TBC

AAD DL

Status AAD Drawn By Checked By

12.04.2023

Bentley Motors Ltd

Bentley Paint Shop

Sheet Name:

Location Plan

Project No. Orig. Zone Level Type Role Dwg No. Rev 23002-FRA-XX-XX-DR-A-PL01 P1

Architects Master Planners Designers

Level 12, Tower 12, 18-22 Bridge Street, Manchester, M3 3BZ

- t +44 (0) 161 242 1140
- e info@fletcher-rae.com
- w www.fletcher-rae.com



General Notes

Do not scale from this drawing. Only work to written dimensions.

All site dimensions shall be verified by the Contractor on site prior to commencing any works.

commencing any works.

This drawing is the property of Fletcher-Rae (UK) Limited (t/a Fletcher-Rae) and copyright is reserved by them. The drawing is not to be copied or disclosed by or to any unauthorised persons without the prior written consent of Fletcher-Rae (UK) Limited.

 P1 Rev.
 Issued for Planning Description
 TBC Date
 AAD DL ISS
 APP

 Scale
 1:500 @ A0
 Status
 S2 Information

 Drawn By RT
 RT
 Checked By DL
 Date
 2023.03.09

 Client:
 Bentley Motors Ltd

Project:
Bentley Paint Shop

Sheet Name:
Proposed Site Plan

Project No. Orig. Zone Level Type Role Dwg No. Rev

23002-FRA-XX-XX-DR-A-PL04 P1

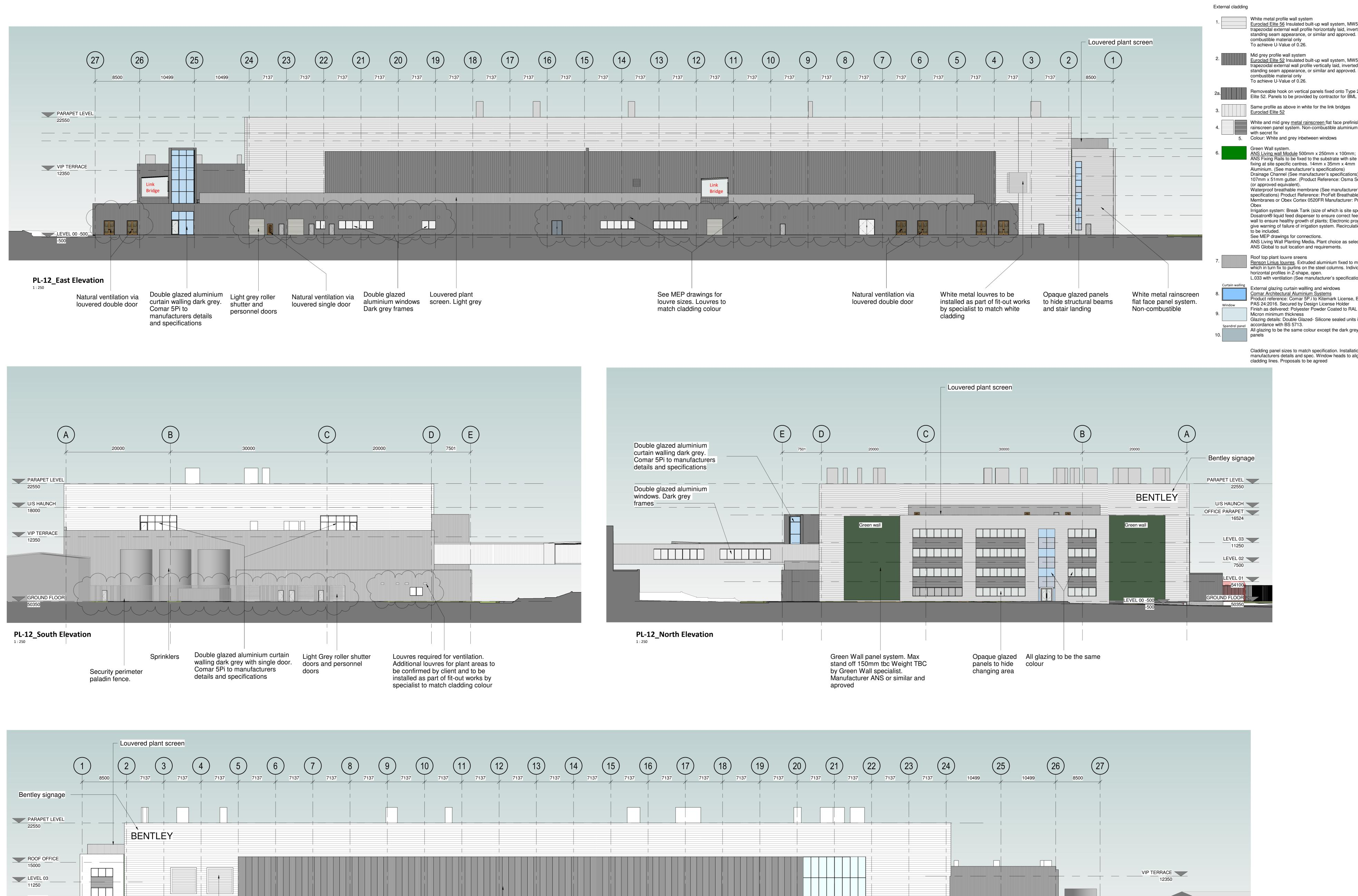
FIGURE Rev

Architects Master Planners Designers

Level 12, Tower 12, 18-22 Bridge Street, Manchester, M3 3BZ

t +44 (0) 161 242 1140

w www.fletcher-rae.com
e info@fletcher-rae.com



LEVEL 01 54100 GROUND FLOOR 50350 PL-12_West Elevation White metal profile wall system with Mid grey profile wall system with Security perimeter Light grey Double glazed aluminium curtain Sprinklers Structural columns to be White metal louvres to be walling dark grey. Comar 5Pi to installed as part of fit-out works vertical panel. Non-combustible with painted to match mid grey horizontal panel to continue below personnel doors manufacturers details and by specialist to match white cladding colour slab level where external levels are added hook on vertical panels showing client colours. Removable specifications cladding panels to be provided for the client to paint prior to installation

External Elevations Legend General Notes

Euroclad Elite 56 Insulated built-up wall system, MW5 trapezoidal external wall profile horizontally laid, inverted to give standing seam appearance, or similar and approved. Non-

Euroclad Elite 52 Insulated built-up wall system, MW5 rapezoidal external wall profile vertically laid, inverted to give standing seam appearance, or similar and approved. Non-

Removeable hook on vertical panels fixed onto Type 2 Euroclad Elite 52. Panels to be provided by contractor for BML to paint

Same profile as above in white for the link bridges

White and mid grey metal rainscreen flat face prefinished rainscreen panel system. Non-combustible aluminium panel 5. Colour: White and grey inbetween windows

ANS Fixing Rails to be fixed to the substrate with site specific fixing at site specific centres. 14mm x 35mm x 4mm Aluminium. (See manufacturer's specifications) Drainage Channel (See manufacturer's specifications) 107mm x 51mm gutter. (Product Reference: Osma Squareline Waterproof breathable membrane (See manufacturer's specifications) Product Reference: ProFelt Breathable

Membranes or Obex Cortex 0520FR Manufacturer: Profelt or Irrigation system: Break Tank (size of which is site specific); Dosatron® liquid feed dispenser to ensure correct feeding of wall to ensure healthy growth of plants; Electronic program to give warning of failure of irrigation system. Recirculation syste

See MEP drawings for connections. ANS Living Wall Planting Media. Plant choice as selected by ANS Global to suit location and requirements.

Renson Linius louvres. Extruded aluminium fixed to mullions which in turn fix to purlins on the steel columns. Individual horizontal profiles in Z-shape, open. L.033 with ventilation (See manufacturer's specifications)

External glazing curtain wallling and windows Comar Architectural Aluminium Systems Product reference: Comar 5P.i to Kitemark License, BS4873 PAS 24:2016. Secured by Design License Holder Finish as delivered: Polyester Powder Coated to RAL 7016, 60 Glazing details: Double Glazed- Silicone sealed units in

All glazing to be the same colour except the dark grey opaque

Cladding panel sizes to match specification. Installation as per manufacturers details and spec. Window heads to align with cladding lines. Proposals to be agreed

HAZARD SCHEDULE Hazard Description Fire escape and Ramp access from paint store Green roof client manitenance and insurer confirmation Paint store lid access and edge protection not part of contract works Means of fire escape and required clear areas Extent of lining tbc by client. There will be no services within any voids created with the lining due to fire risk. High level roof access and escape Potential use of hot wax. No safety stations provided as part of contract works Existing buildings and bridge link to be coordinated and exact locations agreed. Existig asbestos to be removed by Bentley as per surveys. Late amendment to link bridge requires structural coordination All openings to be sealed for air tightness test. Coveyor openings to have air tight and fire curtain to be installed as part of fit-out works Removable panels for client to paint. Hook on system and weight for handling to be Roof top plant maintenance and access to be

Do not scale from this drawing. Only work to written dimensions.

commencing any works.

General Notes:

connections.

and associated MEP

External Wall

Ground Floor

External door

External Wall

Ground Floor

External door

U-Value 1.40

G-Value 0.29

LT -Value 0.60

Vehicle access doors

Internal specialist final finishes

existing below ground services.

All site dimensions shall be verified by the Contractor on site prior to

This drawing is the property of Fletcher-Rae (UK) Limited (t/a Fletcher-

or disclosed by or to any unauthorised persons without the prior

written consent of Fletcher-Rae (UK) Limited.

Rae) and copyright is reserved by them. The drawing is not to be copied

Site levels are to be checked with a site measure prior to any works. See

Refer to below ground utilities topographic survey and CCTV survey for

structural engineers drawings for building perimeter levels and

retaining wall proposals. Information is based on a topo survey.

Refer to asbestos survey for existing buildings and link bridge

Design elements that do not form part of this tender and will be

Internal FF&E office/general fit out, paint shop equipment, machinery

Roof chimneys/flues. Contractor to provide openings and upstands.

a return visit to flash/seal the roof penetratons once installed (by

Paint shop, Wax area, East & South annex requirements as per MEF

U-Value 0.16

U-Value 0.26

U-Value 0.18

U-Value 1.30

U-Value 1.60

U-Value 0.15

U-Value 0.18

U-Value 0.15

U-Value 1.60

others). Exact sizes and locations to be provided by client.

Openings to be temporarily sealed for air tests. Contractor to allow for

Landscape design to be detailed by landscape architect.

completed part of a fit-out by the client are:

Internal conveyors and associated shutters

See DBX report for acoustics requirements

North annex requirements as per MEP report

Glass requirements as per MEP report

Air permeability 2 m3/h/m2@50Pa

P2 Planning amendments to P1 Issued for Planning

09.10.23 DL LG AAD DL Date

As indicated @ A0 Status S4 Approval Drawn By Checked By 17.04.2023 Date

Bentley Motors Ltd

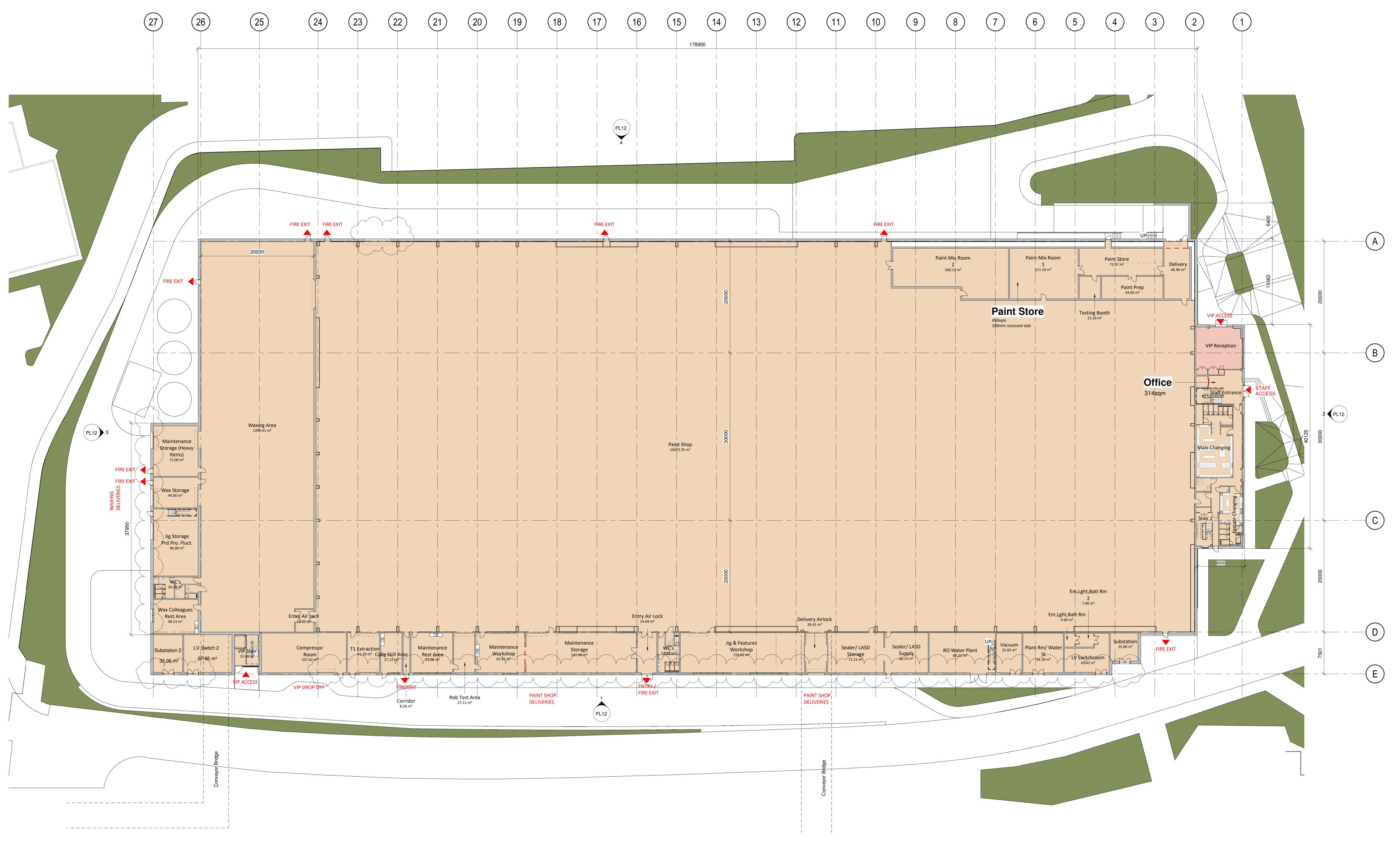
Project:
Paint Shop

Sheet Name: **Proposed Elevations**

t +44 (0) 161 242 1140

w www.fletcher-rae.com e info@fletcher-rae.com

Project No. Orig. Zone Level Type Role Dwg No. Rev 23002-FRA-XX-XX-DR-A-PL12 P2 Architects Master Planners Designers Level 12, Tower 12, 18-22 Bridge Street, Manchester, M3 3BZ



Bentley Motors -Brick and cladding existing building

PL-05_Proposed Ground Floor
1:250

General Notes

Do not scale from this drawing. Only work to written dimensions.

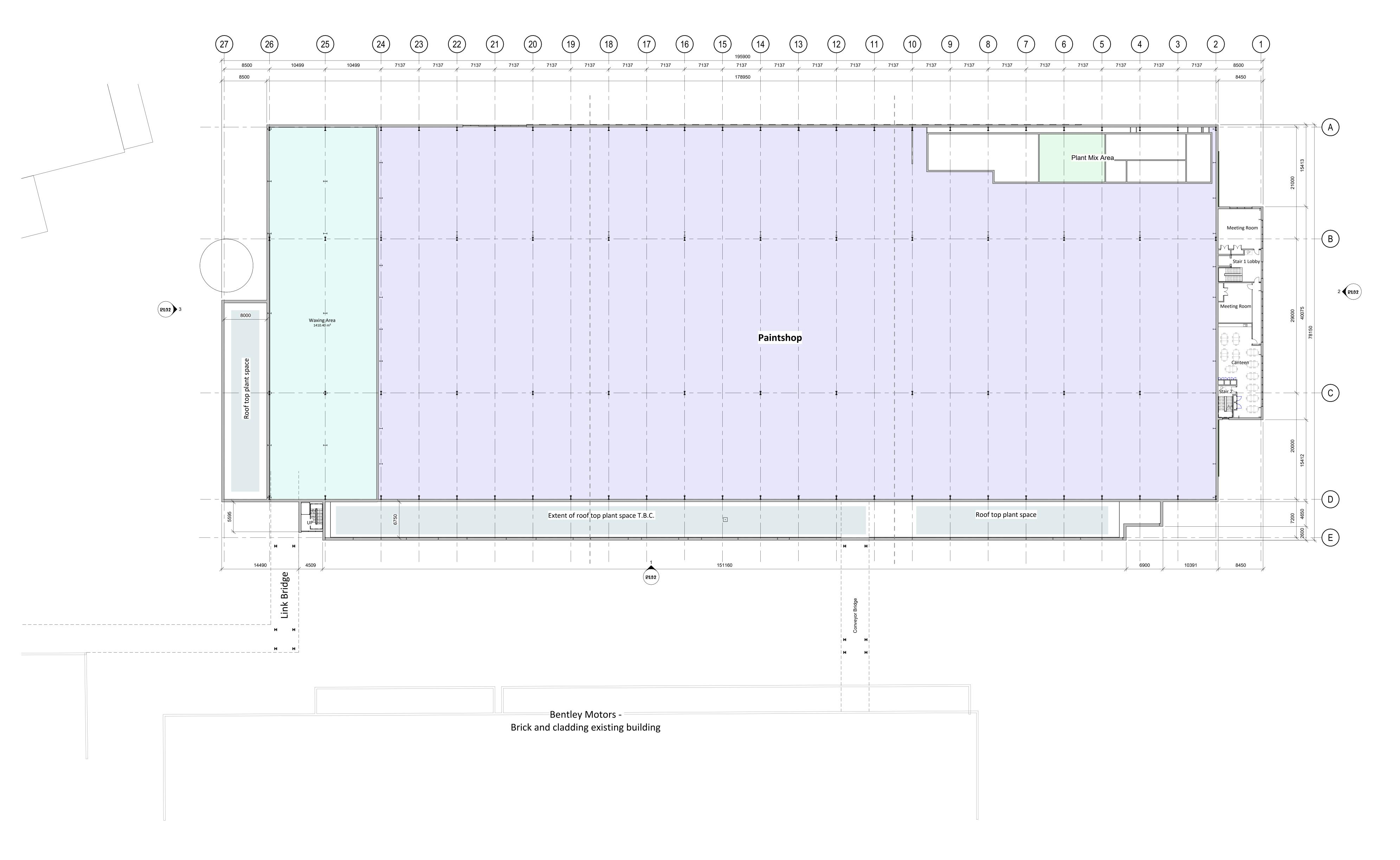
All site dimensions shall be verified by the Contractor on site prior to commencing any works.

This drawing is the property of Fletcher-Rae (UK) Limited (t/a Fletcher-Rae) and copyright is reserved by them. The drawing is not to be copied or disclosed by or to any unauthorised persons without the prior written consent of Fletcher-Rae (UK) Limited.



Sheet Name:
Proposed GA Plan Level 00





20-01_Proposed First Floor

General Notes

Do not scale from this drawing. Only work to written dimensions.

All site dimensions shall be verified by the Contractor on site prior to commencing any works.

This drawing is the property of Fletcher-Rae (UK) Limited (t/a Fletcher-Rae) and copyright is reserved by them. The drawing is not to be copied or disclosed by or to any unauthorised persons without the prior written consent of Fletcher-Rae (UK) Limited.

P1 Issued for Planning TBC AAD DL
Rev. Description Date ISS APP

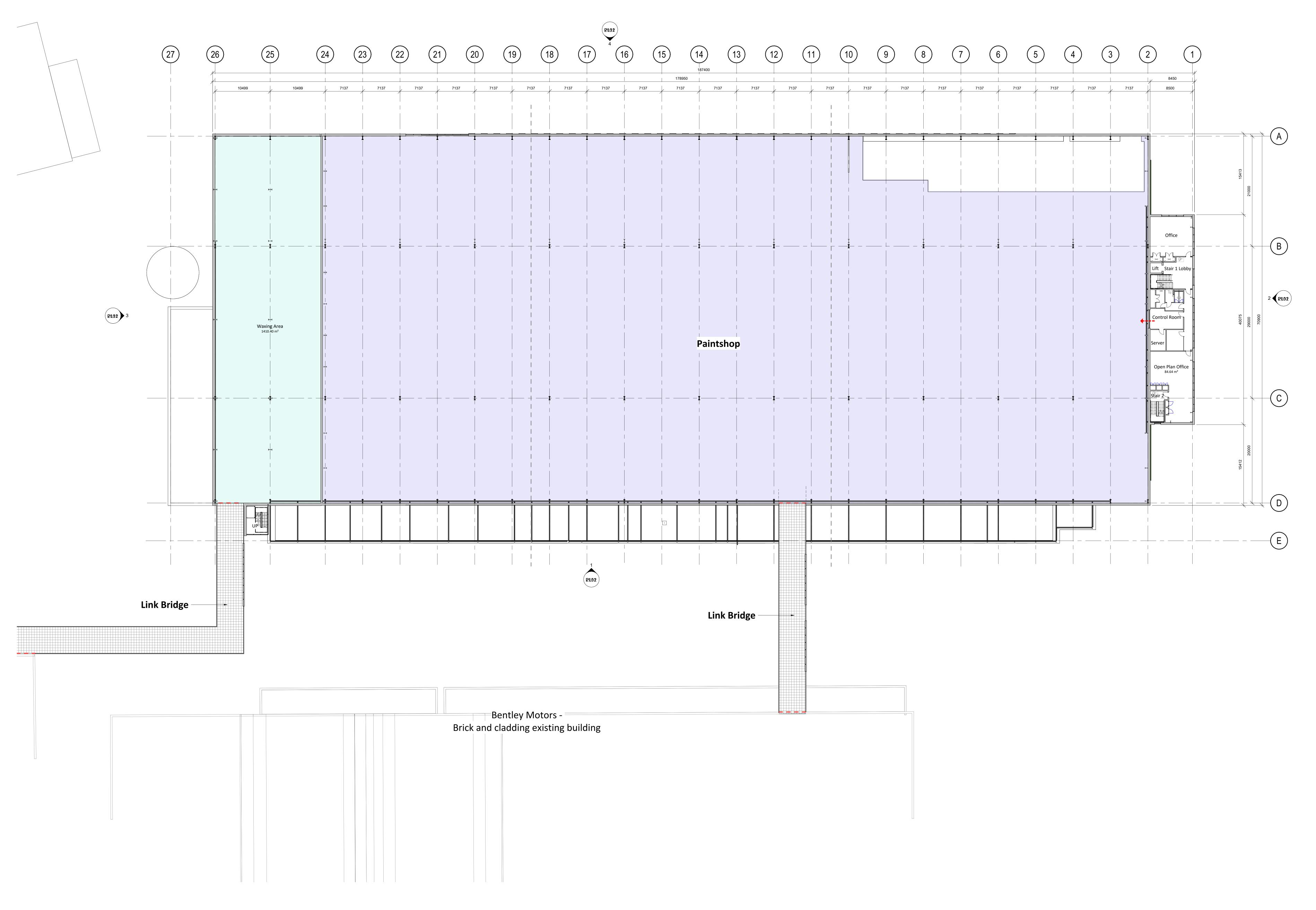
Scale 1:250 @ A0
Status S4 Approval
Drawn By AAD

Checked By DL
Date 11.04.2023
Client:
Bentley Motors Ltd

Bentley Motors Ltd
Project:
Bentley Paint Shop

Proposed GA Plan Level 01





20-02_Proposed Second Floor
1:250

General Notes

Do not scale from this drawing. Only work to written dimensions.

All site dimensions shall be verified by the Contractor on site prior to commencing any works.

This drawing is the property of Fletcher-Rae (UK) Limited (t/a Fletcher-Rae) and copyright is reserved by them. The drawing is not to be copied or disclosed by or to any unauthorised persons without the prior written consent of Fletcher-Rae (UK) Limited.

P1 Issued for Planning TBC AAD DL
Rev. Description Date ISS APP

Scale 1:250 @ A0
Status S4 Approval
Drawn By AAD
Checked By DL

Date 11.04.2023
Client:
Bentley Motors Ltd

Project:
Bentley Paint Shop

Project No. Orig. Zone Level Type Role Dwg No.

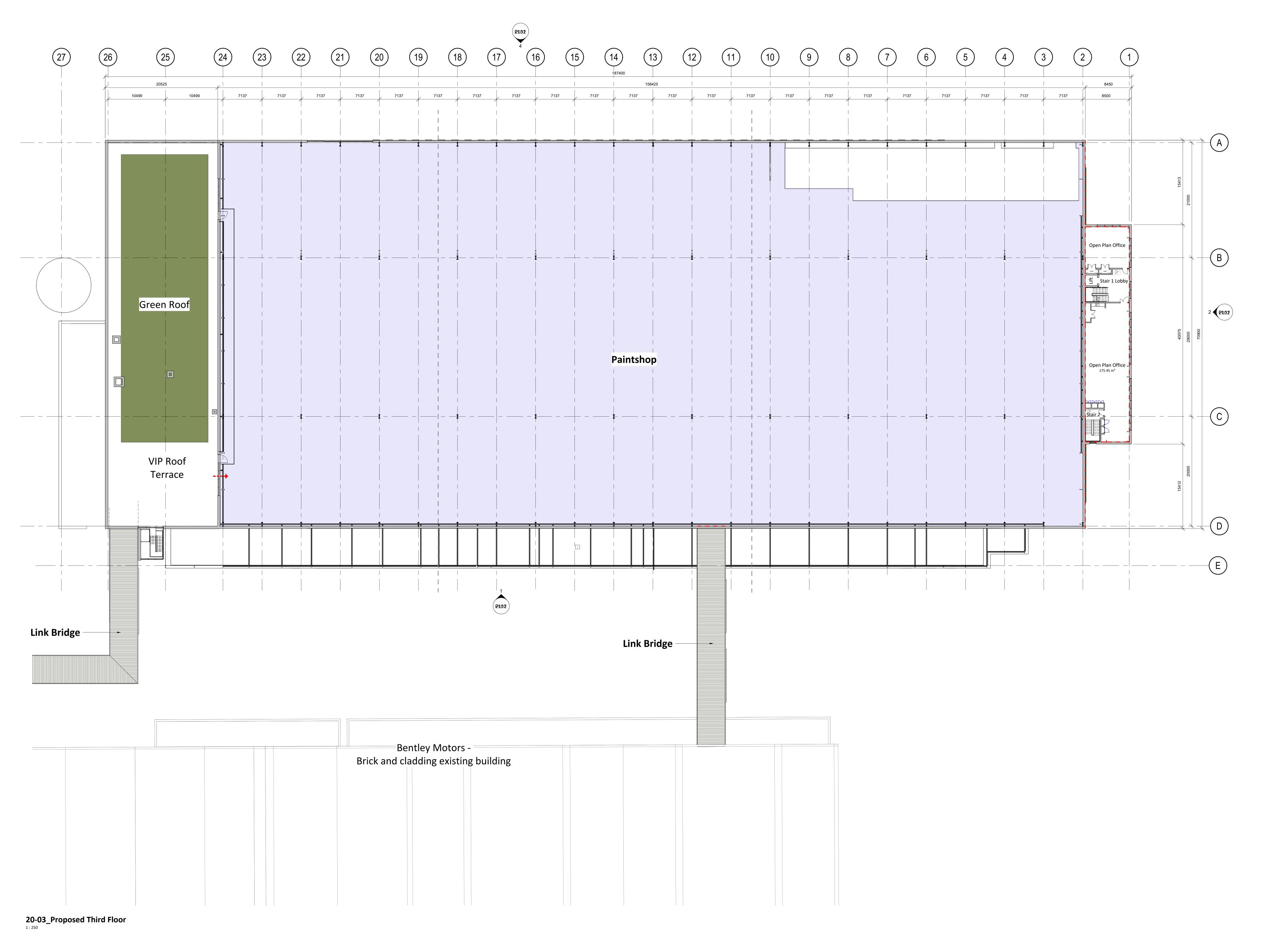
Proposed GA Plan Level 02

Project No. Orig. Zone Level Type Role Dwg No. Rev

23002-FRA-XX-02-DR-A-PL07 P1

The toler of the control of t

e info@fletcher-rae.com



General Notes

Do not scale from this drawing. Only work to written dimensions.

All site dimensions shall be verified by the Contractor on site prior to commencing any works.

This drawing is the property of Fletcher-Rae (UK) Limited (t/a Fletcher-Rae) and copyright is reserved by them. The drawing is not to be copied or disclosed by or to any unauthorised persons without the prior written consent of Fletcher-Rae (UK) Limited.

P1 Issued for Planning TBC AAD DL
Rev. Description Date ISS APP

Scale 1:250@A0
Status S4 Approval
Drawn By AAD
Checked By DL

Date 11.04.2023
Client:
Bentley Motors Ltd

Project:

Bentley Paint Shop

Proposed GA Plan Level 03





General Notes

Do not scale from this drawing. Only work to written dimensions.

All site dimensions shall be verified by the Contractor on site prior to commencing any works.

This drawing is the property of Fletcher-Rae (UK) Limited (t/a Fletcher-Rae) and copyright is reserved by them. The drawing is not to be copied or disclosed by or to any unauthorised persons without the prior written consent of Fletcher-Rae (UK) Limited.

P1 Issued for Planning TBC AAD DL 1:100 @ A1 Scale **S2 Information** Status AAD Drawn By DL Checked By 05.04.2023 Date Client:

Bentley Motors Ltd

Project: Bentley Paint Shop

Proposed Office Floor Plans

Project No. Orig. Zone Level Type Role Dwg No. 23002-FRA-XX-ZZ-DR-A-PL10 Level 12, Tower 12, 18-22 Bridge Street, Manchester, M3 3BZ

- t +44 (0) 161 242 1140
- w www.fletcher-rae.com e info@fletcher-rae.com